

CRITERION I - CURRICULAR ASPECTS

1.4 Feedback System

1.4.2 Feedback Analysis Reports

2021 - 2022

• Students

- Alumni
- Teachers
- Employers

GOVERNMENT COLLEGE FOR WOMEN (AUTONOMOUS) KUMBAKONAM

INTERNAL QUALITY ASSURANCE CELL 2021-2022

SUBMITTED TO THE PRINCIPAL

The feedback collected from different stakeholders was analyzed and the analysis report has been submitted to you for your kind attention and further action.

Date: 07.04.2022

Jan Otoy 2022 IOAC Co-Ordinator

Co-ordinator Internal Quality Assurance Cell (IOAC) Govt. College for Women (A)

Kumbakonam- 612 001

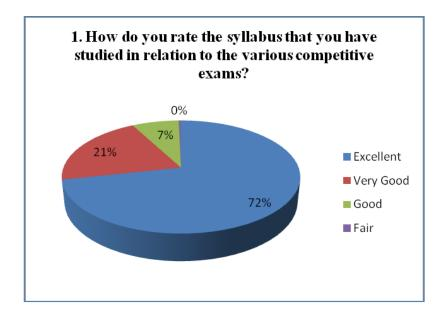


STUDENTS FEEDBACK REPORT

2021--2022

1. How do you rate the syllabus that you have studied in relation to the various competitive exams?

Attributes	Percentage of responses
Excellent	72%
Very Good	21%
Good	7%
Fair	0%

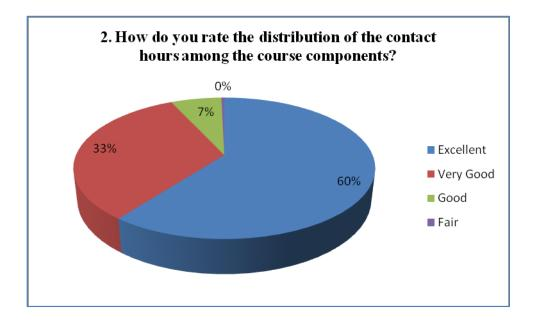






2. How do you rate the distribution of the contact hours among the course components?

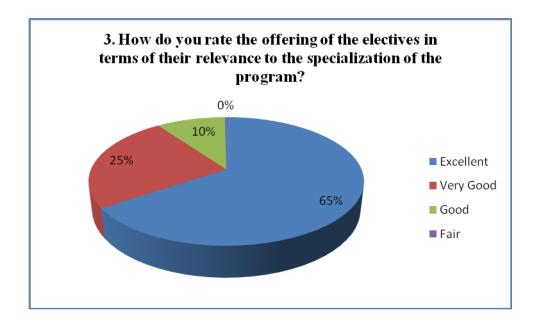
Attributes	Percentage of responses
Excellent	60%
Very Good	33%
Good	7%
Fair	0%





3. How do you rate the offering of the electives in terms of their relevance to the specialization of the program?

Attributes	Percentage of responses
Excellent	
	65%
Very Good	
	25%
Good	10%
Fair	0%

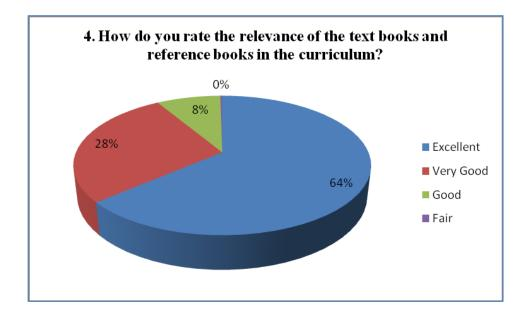






4. How do you rate the relevance of the text books and reference books in the curriculum?

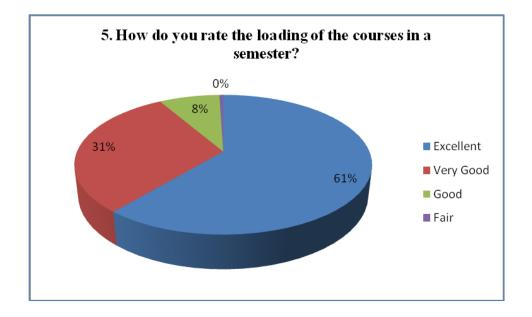
Attributes	Percentage of responses
Excellent	64%
Very Good	28%
Good	8%
Fair	0%





5. How do you rate the loading of the courses in a semester?

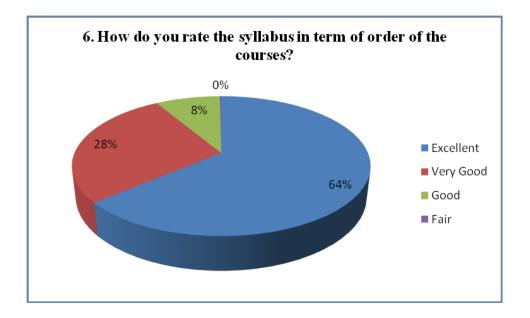
Attributes	Percentage of responses
Excellent	61%
Very Good	30%
Good	8%
Fair	0%





6. How do you rate the syllabus in term of order of the courses?

Attributes	Percentage of responses
Excellent	
	64%
Very Good	
	28%
Good	8%
Fair	0%

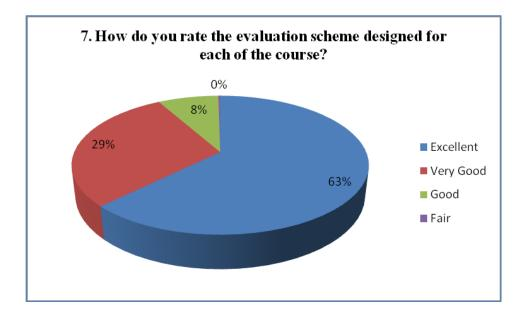






7. How do you rate the evaluation scheme designed for each of the course?

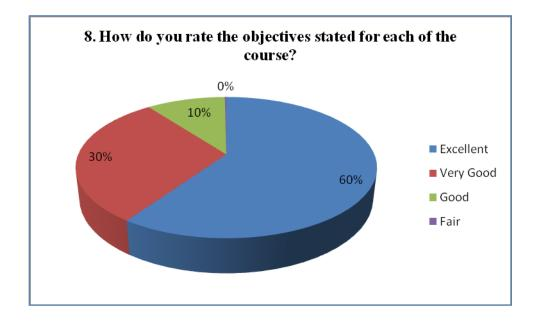
Attributes	Percentage of responses
Excellent	63%
Very Good	29%
Good	8%
Fair	0%





8. How do you rate the objectives stated for each of the course?

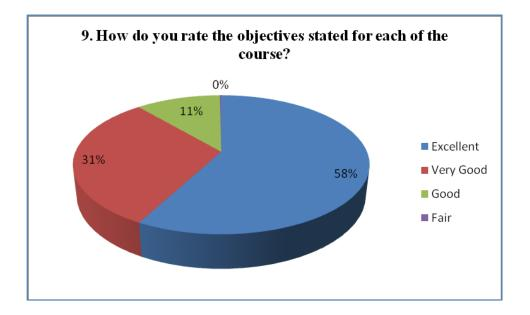
Attributes	Percentage of responses
Excellent	60%
Very Good	30%
Good	10%
Fair	0%





9. Rate the correlation between the contents of the syllabus with Practicals.

Attributes	Percentage of responses
Excellent	
	58%
Very Good	
	31%
Good	11%
Fair	0%

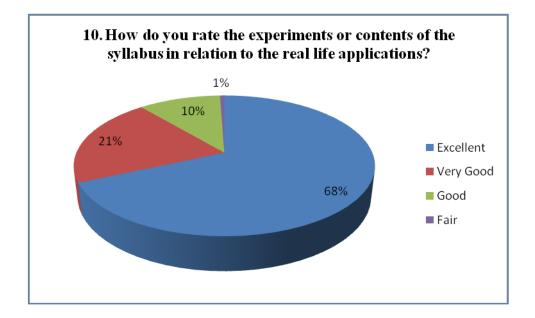






10. How do you rate the experiments or contents of the syllabus in relation to the real life applications?

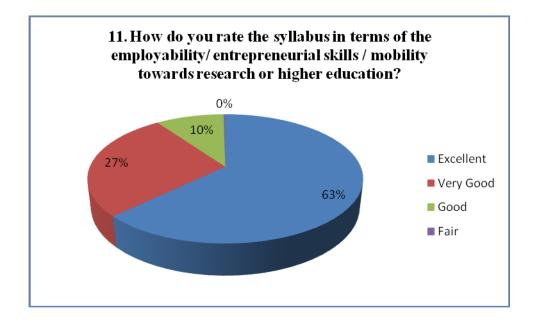
Attributes	Percentage of responses
Excellent	
	68%
Very Good	
	21%
Good	11%
Fair	1%





11. How do you rate the syllabus in terms of the employability/ entrepreneurial skills / mobility towards research or higher education?

Attributes	Percentage of responses
Excellent	63%
Very Good	27%
Good	10%
Fair	0%

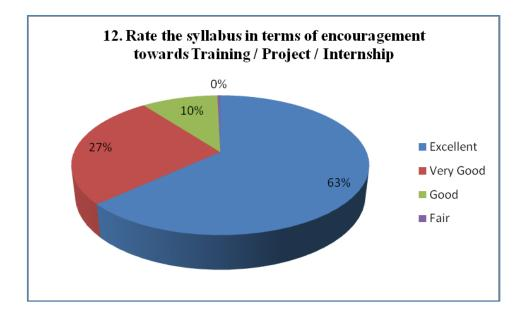






12. Rate the syllabus in terms of encouragement towards Training / Project / Internship

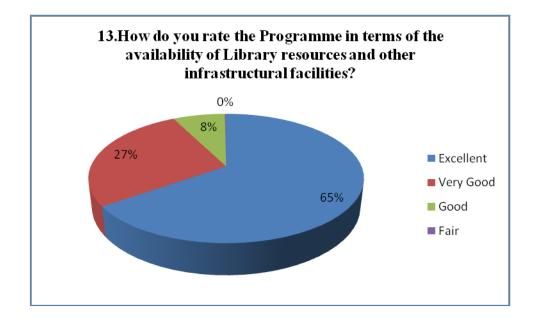
Attributes	Percentage of responses
Excellent	
	63%
Very Good	
	27%
Good	10%
Fair	0%





13. How do you rate the Programme in terms of the availability of Library resources and other infrastructural facilities?

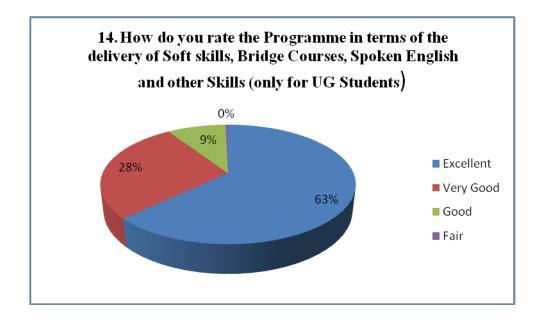
Attributes	Percentage of responses
Excellent	
	65%
Very Good	
	27%
Good	7%
Fair	0%





14. How do you rate the Programme in terms of the delivery of Soft skills, Bridge Courses, Spoken English and other Skills (only for UG Students)

Attributes	Percentage of responses
Excellent	
	63%
Very Good	
	28%
Good	
Good	9%
Fair	
1 dll	0%

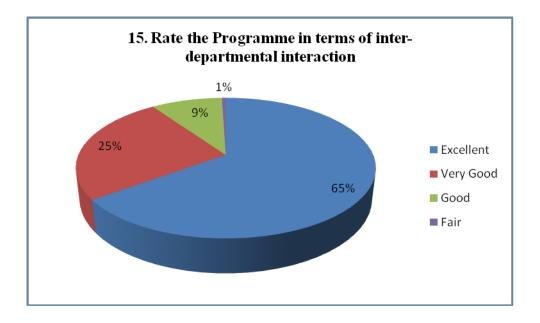






15. Rate the Programme in terms of inter-departmental interaction

Attributes	Percentage of responses
Excellent	
	65%
Very Good	
	25%
Good	9%
Fair	0%



Suggestions

- Students requested soft skill courses or Programmes.
- Wanted to have add-on courses and certificate courses in the college

Co-ordinator Internal Quality Assurance Cell (IQAC) Govt. College for Women (Å) Kumbakonam- 612 001

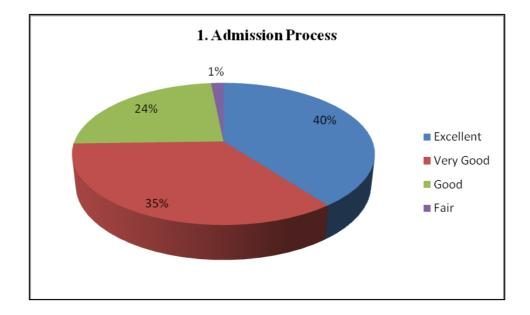


ALUMNI FEEDBACK REPORT

2021-2022

1. Admission Process

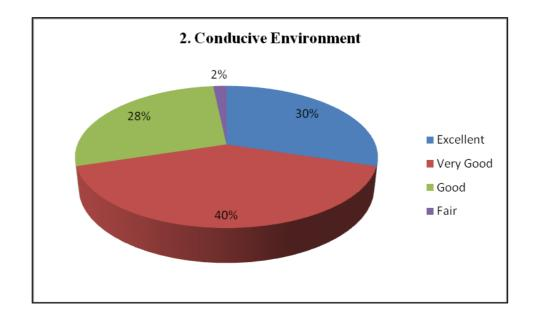
Attributes	Percentage of responses
Excellent	40%
Very Good	35%
Good	24%
Fair	2%





2. Conducive Environment

Attributes	Percentage of responses
Excellent	30%
Very Good	40%
Good	28%
Fair	2%

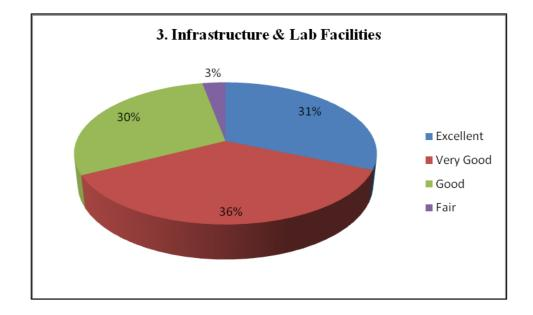






3. Infrastructure and Lab Facilities

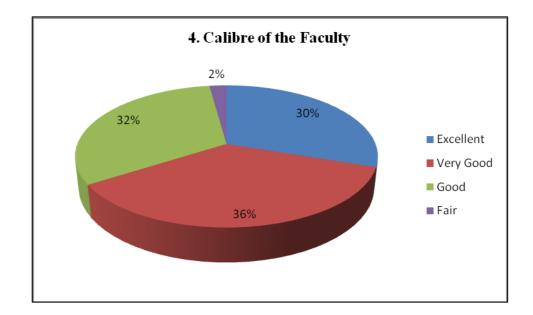
Attributes	Percentage of responses
Excellent	31%
Very Good	36%
Good	30%
Fair	3%





4. Calibre of the Faculty

Attributes	Percentage of responses
Excellent	30%
Very Good	36%
Good	32%
Fair	2%



GOVERNMENT COLLEGE FOR WOMEN (AUTONOMOUS)

KUMBAKONAM - 612 001

Affiliated to Bharathidasan University DST - CURIE Sponsored Institution IV Cycle of Accreditation



6 0435 – 2401391

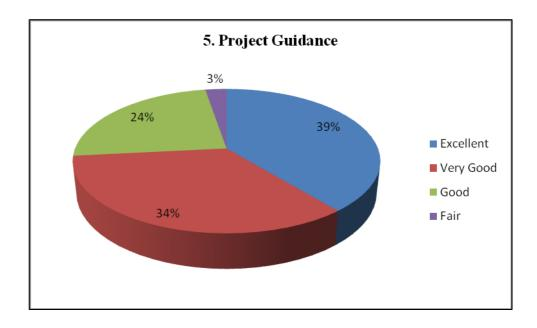
principal@gcwk.ac.in

5. Project Guidance

ல்வாழ

Estd. 1963

Attributes	Percentage of responses
Excellent	39%
Very Good	34%
Good	24%
Fair	3%

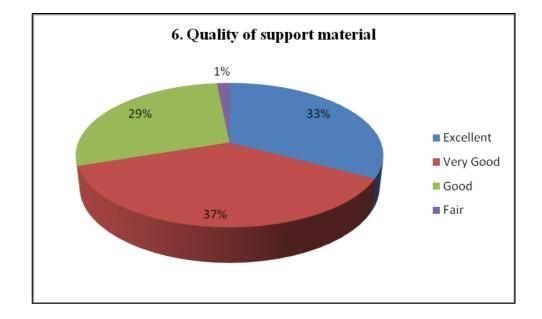






6. Quality of support material

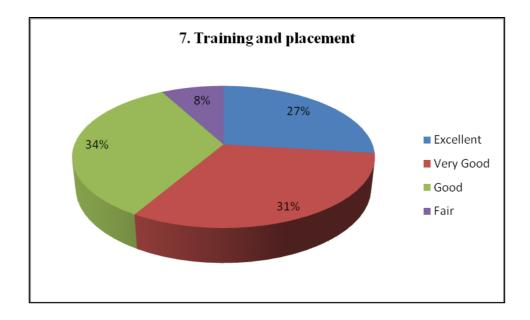
Attributes	Percentage of responses
Excellent	33%
Very Good	37%
Good	29%
Fair	2%





7. Training and Placement

Attributes	Percentage of responses
Excellent	27%
Very Good	31%
Good	34%
Fair	8%



GOVERNMENT COLLEGE FOR WOMEN (AUTONOMOUS)

KUMBAKONAM - 612 001

Affiliated to Bharathidasan University DST - CURIE Sponsored Institution IV Cycle of Accreditation



6 0435 – 2401391

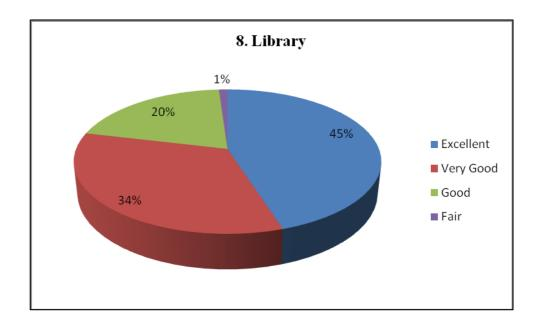
principal@gcwk.ac.in

8. Library

ல்வாழ

Estd. 1963

Attributes	Percentage of responses
Excellent	45%
Very Good	34%
Good	20%
Fair	1%



GOVERNMENT COLLEGE FOR WOMEN (AUTONOMOUS)

Estd. 1963

KUMBAKONAM - 612 001 Affiliated to Bharathidasan University DST - CURIE Sponsored Institution IV Cycle of Accreditation

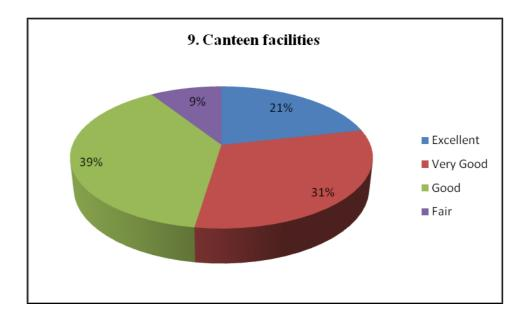


\$ 0435 - 2401391

principal@gcwk.ac.in

9. Canteen Facilities

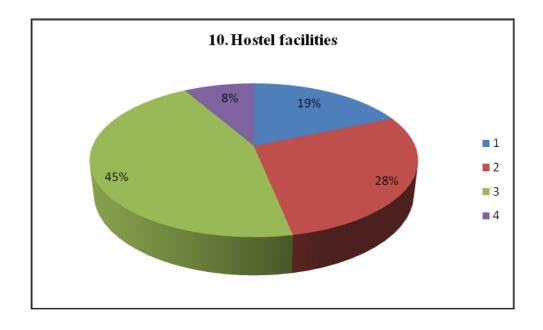
Attributes	Percentage of responses
Excellent	21%
Very Good	31%
Good	39%
Fair	9%





10. Hostel Facilities

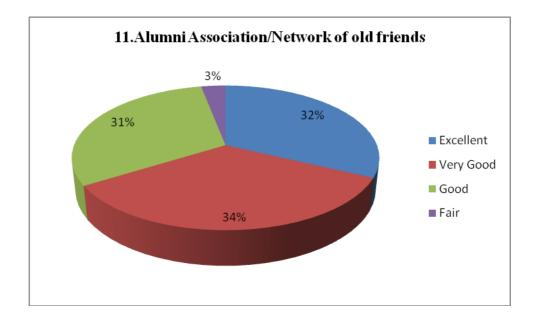
Attributes	Percentage of responses
Excellent	19%
Very Good	28%
Good	45%
Fair	8%





11. Alumni Association / Network of old friends

Attributes	Percentage of responses
Excellent	32%
Very Good	34%
Good	31%
Fair	3%

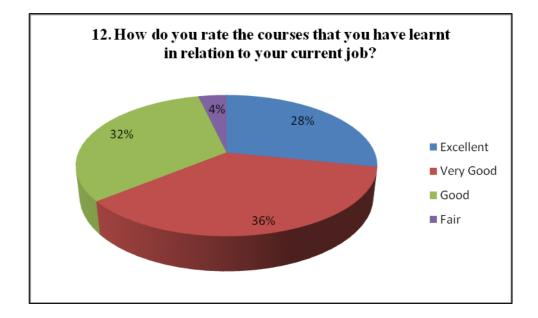






12. How do you rate the courses that you have learnt in relation to your current job?

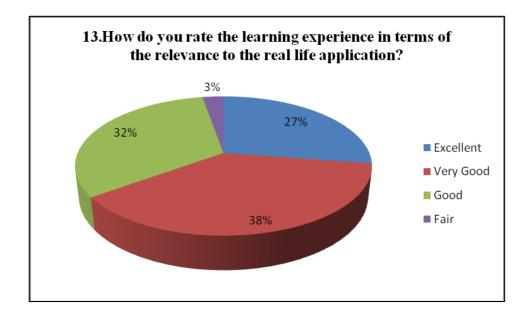
Attributes	Percentage of responses
Excellent	28%
Very Good	36%
Good	32%
Fair	4%





13. How do you rate the learning experience in terms of the relevance to the real-life application?

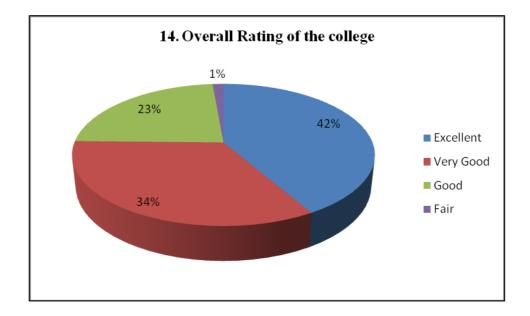
Attributes	Percentage of responses
Excellent	27%
Very Good	38%
Good	32%
Fair	3%





14. Overall Rating of the college

Attributes	Percentage of responses
Excellent	42%
Very Good	34%
Good	23%
Fair	1%





GOVERNMENT COLLEGE FOR WOMEN (AUTONOMOUS)

KUMBAKONAM - 612 001

Affiliated to Bharathidasan University DST - CURIE Sponsored Institution IV Cycle of Accreditation





Suggestions

ம்வாய்

Estd. 1963

• After the pandemic situation, students should be given health awareness.

6 0435 – 2401391

- Many students lack knowledge on importance of healthy diet. We have to teach them.
- Students do not know how to keep up their health. Courses for that should be there.
- Courses that give knowledge on health and healthy diet should be offered for all students.
- Like Language courses, health courses are important.

Co-ordinator Internal Quality Assurance Cell (IQAC) Govt. College for Women (A) Kumbakonam- 612 001



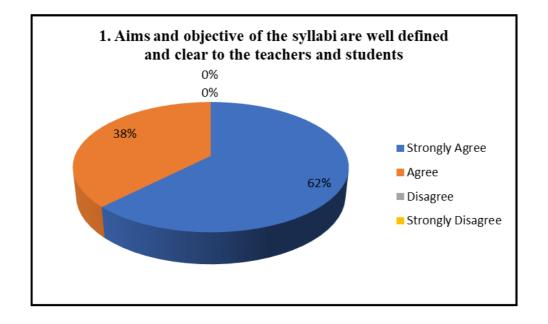


TEACHERS FEEDBACK REPORT

2021-2022

1. Aims and objective of the syllabi are well defined and clear to the teachers and students

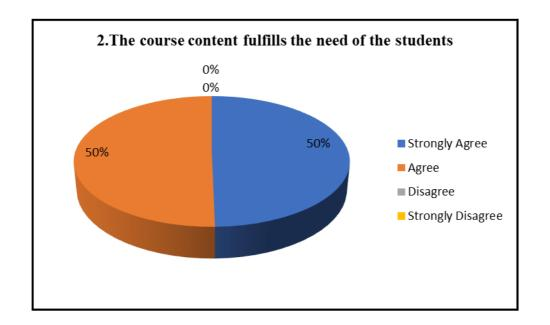
Attributes	Percentage of responses
Strongly Agree	62%
Agree	38%
Disagree	0%
Strongly Disagree	0%





2. The course content fulfills the need of the students

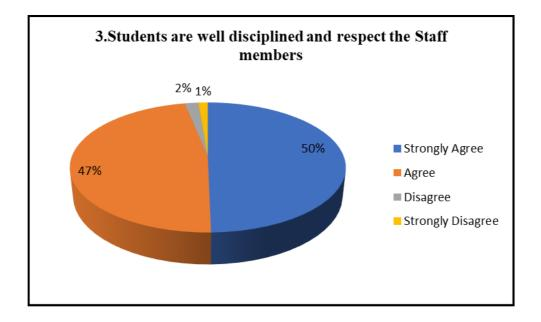
Attributes	Percentage of responses
Strongly Agree	50%
Agree	50%
Disagree	0%
Strongly Disagree	0%





3. Students are well disciplined and respect the Staff members

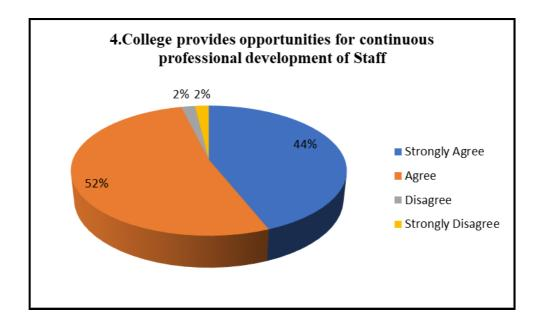
Attributes	Percentage of responses
Strongly Agree	
	50%
Agree	
	47%
Disagree	
	2%
Strongly Disagree	
	1%





4. College provides opportunities for continuous professional development of Staff

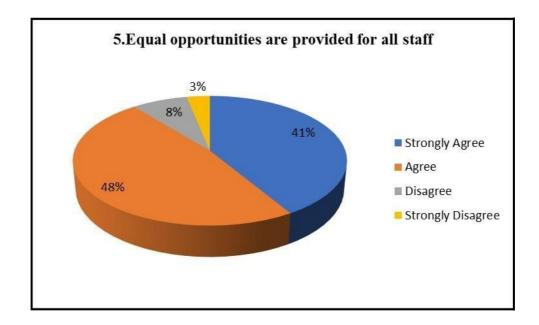
Attributes	Percentage of responses
Strongly Agree	
	44%
Agree	
	52%
Disagree	
	2%
Strongly Disagree	
	2%





5. Equal opportunities are provided for all staff

Attributes	Percentage of responses
Strongly Agree	
	41%
Agree	
	48%
Disagree	
	8%
Strongly Disagree	
	3%

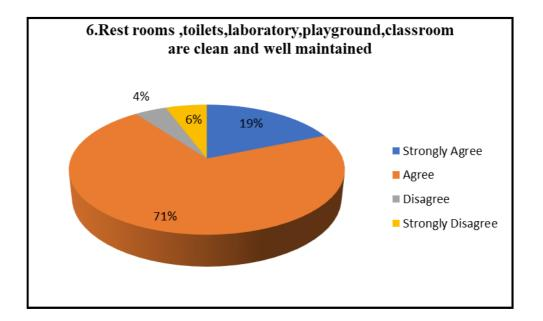






6. Rest rooms, toilets, laboratory, playground, classroom are clean and well maintained.

Attributes	Percentage of responses
Strongly Agree	
	19%
Agree	
	71%
Disagree	
	4%
Strongly Disagree	
	6%

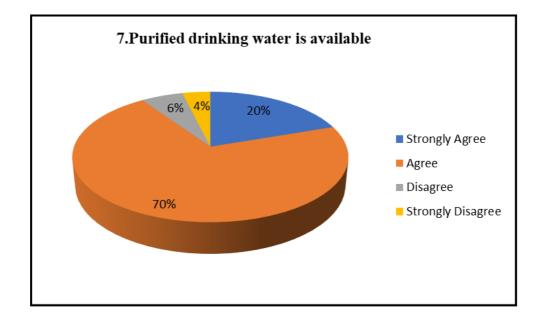






7. Purified drinking water is available

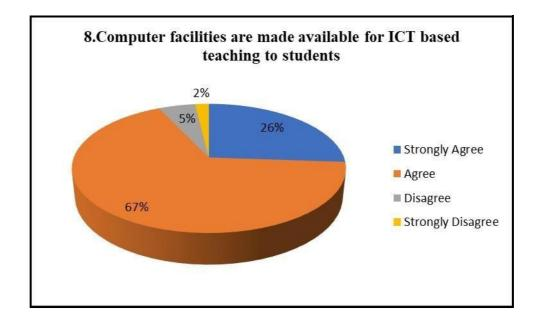
Attributes	Percentage of responses
Strongly Agree	
	20%
Agree	
	70%
Disagree	
	6%
Strongly Disagree	
	4%





8. Computer facilities are made available for ICT based teaching to students

Attributes	Percentage of responses
Strongly Agree	
	26%
Agree	
	67%
Disagree	
	5%
Strongly Disagree	
	2%

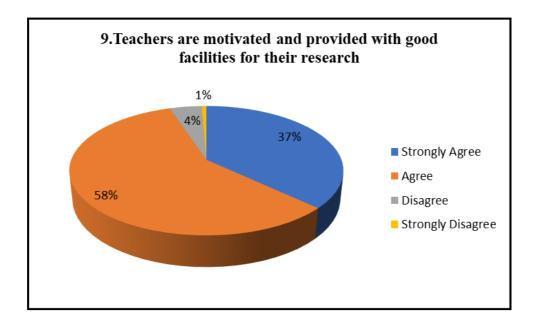






9. Teachers are motivated and provided with good facilities for their research

Attributes	Percentage of responses
Strongly Agree	
	37%
Agree	
	58%
Disagree	
	4%
Strongly Disagree	
	1%

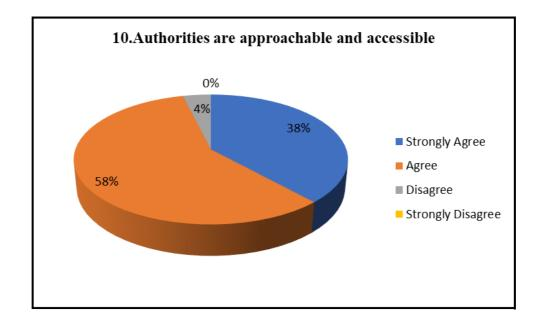






10. Authorities are approachable and accessible

Attributes	Percentage of responses
Strongly Agree	
	38%
Agree	
	58%
Disagree	
	4%
Strongly Disagree	
	0%

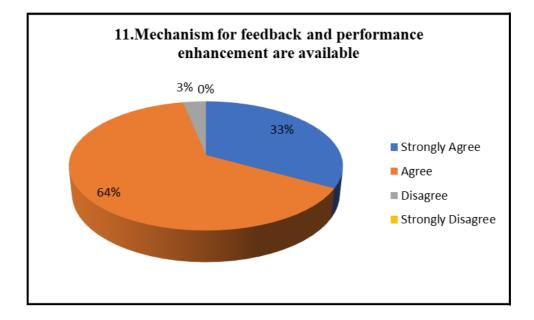






11. Mechanism for feedback and performance enhancement is available

Attributes	Percentage of responses
Strongly Agree	33%
Agree	64%
Disagree	3%
Strongly Disagree	0%



Suggestions

- Teachers felt extremely happy with the basic/ IT infrastructure being provided in the campus.
- Teachers are also happy with the avenues for their Career Development.
- Easy access of the administrative staff is apprby the Teachers.
- Conducive environment for research.

GOVERNMENT COLLEGE FOR WOMEN (AUTONOMOUS)



KUMBAKONAM - 612 001

Affiliated to Bharathidasan University DST - CURIE Sponsored Institution IV Cycle of Accreditation



6 0435 – 2401391

principal@gcwk.ac.in

Co-ordinator Internal Quality Assurance Cell (IQAC) Govt. College for Women (Å) Kumbakonam- 612 001

EMPLOYERS FEEDBACK REPORT

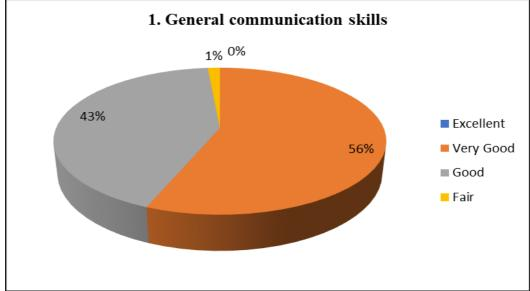
2021-2022

1. General Communication Skills

Attributes	Percentage of responses
Excellent	0%
Very Good	56%
Good	43%
Fair	1%





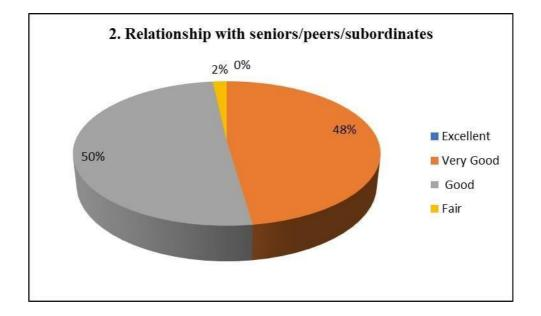






2. Relationship with seniors/peers/subordinates

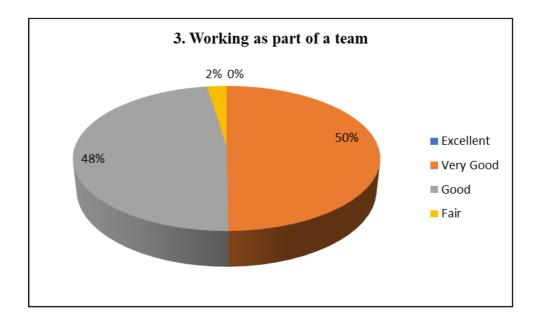
Attributes	Percentage of responses
Excellent	0%
Very Good	48%
Good	50%
Average	2%





3. Working as part of a team

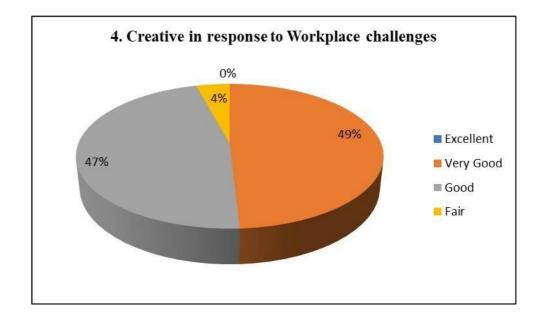
Attributes	Percentage of responses
Excellent	0%
Very Good	50%
Good	48%
Average	2%





4. Creative in response to Workplace challenges

Attributes	Percentage of responses
Excellent	0%
Very Good	49%
Good	47%
Average	4%

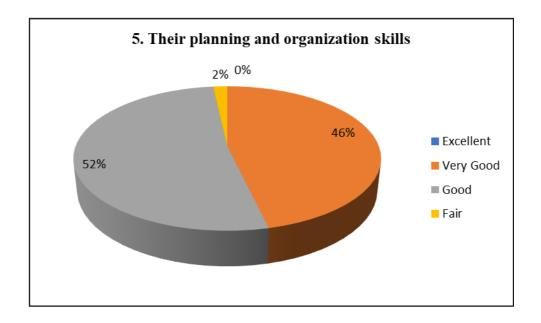






5. Their planning and organization skills

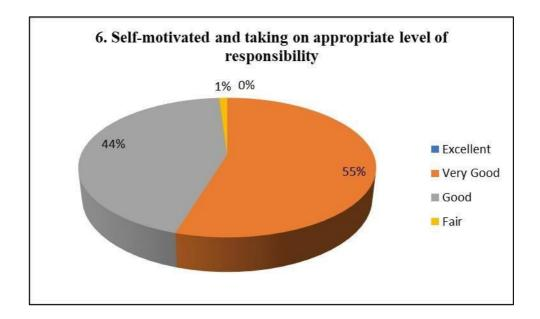
Attributes	Percentage of responses
Excellent	0%
Very Good	46%
Good	52%
Average	2%





6. Self-motivated and taking on appropriate level of responsibility

Attributes	Percentage of responses
Excellent	0%
Very Good	55%
Good	44%
Average	1%

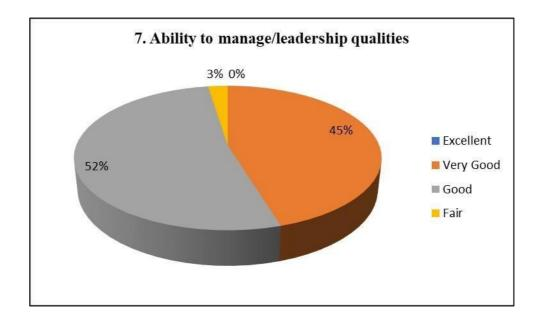






7. Ability to manage/leadership qualities

Attributes	Percentage of responses
Excellent	0%
Very Good	45%
Good	52%
Average	2%

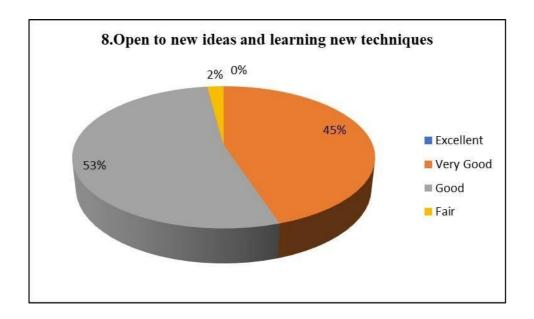






8. Open to new ideas and learning new techniques

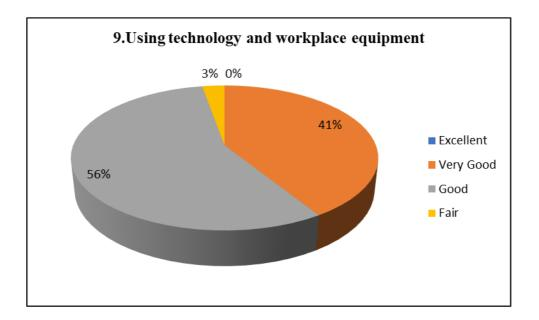
Attributes	Percentage of responses
Excellent	0%
Very Good	45%
Good	53%
Average	2%





9. Using technology and workplace equipment

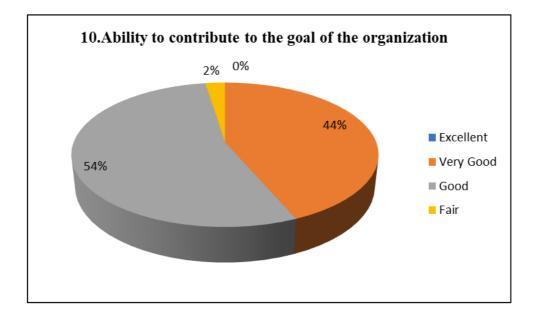
Attributes	Percentage of responses
Excellent	0%
Very Good	41%
Good	56%
Average	3%





10. Ability to contribute to the goal of the organization

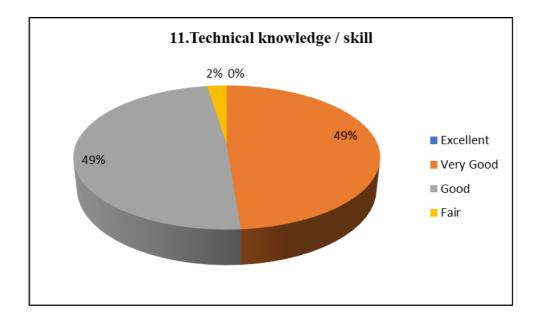
Attributes	Percentage of responses
Excellent	
	0%
Very Good	
	44%
Good	
Guu	54%
Average	
Avelage	2%





11. Technical knowledge / skills

Attributes	Percentage of responses
Excellent	0%
Very Good	49%
Good	49%
Average	2%

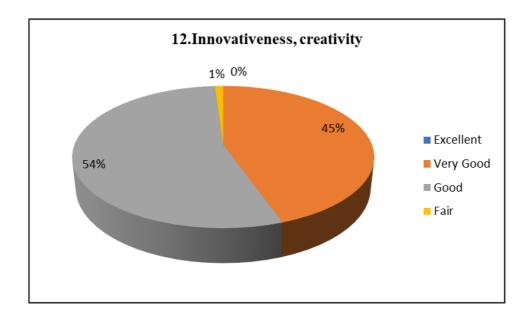






12. Innovativeness, creativity

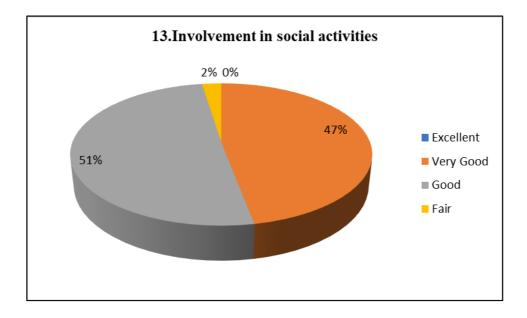
Attributes	Percentage of responses
Excellent	0%
Very Good	45%
Good	54%
Average	1%





13. Involvement in social activities

Attributes	Percentage of responses
Excellent	0%
Very Good	47%
Good	51%
Average	2%

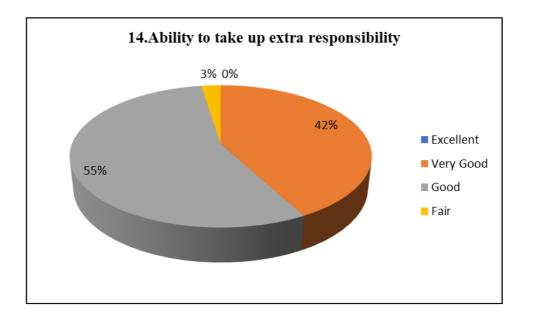






14. Ability to take up extra responsibility

Attributes	Percentage of responses
Excellent	0%
Very Good	42%
Good	55%
Average	3%

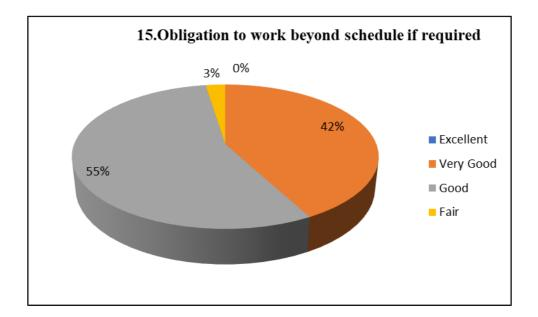






15. Obligation to work beyond schedule if required

Attributes	Percentage of responses
Excellent	0%
Very Good	42%
Good	55%
Average	3%







Suggestions

- Students have good Subject skills. But for team work, they do not have communication efficiency.
- Soft skills for good team work are lacking.
- Please teach students how to work in a team for effective and productive job.
- Students lack skills for team work. It should be given.

Co-ordinator Internal Quality Assurance Cell (IQAC) Govt. College for Women (Å) Kumbakonam- 612 001